

Sales and Service Phone: +44 (0)121 327 53 62 Fax: +44 (0)121 328 29 34 sales@certuss.co.uk service@certuss.co.uk

CERTUSS (UK) Ltd


Unit 45 Phoenix Business Park Avenue Road Birmingham B7 4NU England www.certuss.co.uk

THE BEST **STEAM**

The best steam is produced as consistently quietly, easily, and reliably as possible with low energy and water consumption. Those who need industrial steam for their production processes benefit from these characteristics. And these are the performance features that have made CERTUSS steam generators a market leader in this industry.

CERTUSS reliability

The result of rigorous quality inspections of all components and production processes.



In more than 100 sectors, such as health care, the chemical, pharmaceutical and automotive industries, the hotel business, and the food and beverage sector, CERTUSS steam generators are an established name worldwide. With consistent research and advanced development along with the highest quality standards, for more than 50 years we have been developing gas-fired, oil-fired, and electric steam generators. The output classes for modules heated by fossil fuels range up to 2,000 kg/h and up to 320 kg/h per steam boiler for electric steam generators.

CERTUSS systems are known for a high degree of modulation. They can be combined into an intelligent multiple system in order to provide significantly larger outputs (up to 16 t/h).







One principle with many advantages:

the CERTUSS water tube boiler principle





Reinventing steam

How can you produce steam of the highest quality that is directly available with maximum reliability and without lengthy preheating times? The CERTUSS water tube boiler principle and an intelligent control system make it possible. Our team developed this technology consistently over decades. In connection with the typical CERTUSS design, we can supply compact, space-saving solutions that function quite economically. This means that in most countries, the installation conditions for these systems are more permissive.

Our systems only produce exactly the amount of steam that is needed right then in the production area. This makes them economical and environmentally sound. All CERTUSS steam generators meet the current ecological standards. We provide country-specific certifications and other acceptance protocols by request.



All CERTUSS heating coils are developed, manufactured, and inspected in the factory in Krefeld.



Durable, efficient, low-maintenance steam generators to increase sustainability

The ideal type

For many years, our designers, engineers, and technicians have been working with an innovative spirit, technical expertise, and attention to detail to achieve the ideal type. We check all components to ensure the highest quality and use only the best. That's why CERTUSS steam generators are easy to operate, require little maintenance, and function reliably for decades. The CERTUSS production area is certified according to quality standard DIN EN ISO 9001:2015, but in many cases our quality requirements are even higher.







System advantages

EASY TO OPERATE

_All configurations and settings are easy to manage with the self-explanatory touchscreen.

DURABLE

_Preheating the feed water to 90° to 95°C separates the oxygen from the water and provides corrosion protection.

NO WAITING TIME

_The CERTUSS heating coil is the core component of the water tube boiler principle. Three minutes after the system is started, the high-speed steam generator is supplying saturated steam.

PRECISE

_The burner, which can be controlled exactly, supplies precisely regulated steam pressure in increments of 1/10 bar.

_Based on the water tube boiler principle, much less water is heated than in conventional boilers. That reduces risk to a minimum.

PROTECTED

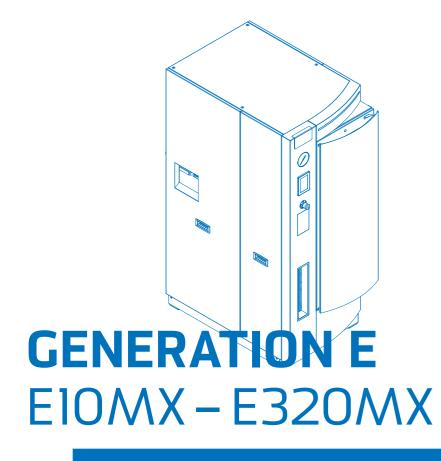
_The automatic safety valve prevents overpressure.

EFFICIENT

_No heat loss due to the unique 3-fold air insulation and heat recycling. Not only is the combustion air preheated, but the outer covering is cooled as well, which minimizes loss and saves energy. The CERTUSS economizer allows the energy potential of the discharged flue gas to be used as well.







Electric, efficient, compact, modular, and powerful

The CERTUSS EMX series in the new generation of electric steam generators. In terms of efficiency, load adjustment, and footprint, this development is in a new performance class. Electric steam generators are heated by stainless steel heating rods with a large heating surface. The output of the heating elements is regulated continuously via semiconductor contactors. One energy-efficient advantage is the immediate modulating output adjustment to the actual steam demand during the operating cycle.











EASY ACCESS [MAINTENANCE ADVANTAGE]

_FLEXIBLE ACCESS POINTS make maintenance quick and easy.

LOW WEAR [LONG LIFE]

_The new LONG LIFE DESIGN guarantees high durability, reliability, and long service life.

INSTALLATION [EFFICIENT]

- _The optional integrated WATER MODULE MX-CPA simplifies installation and lowers costs.
- _The fully automatic 72-HOUR OPERATION increases efficiency.

CONTROL [PLUS]

_The proven THERMOTIMAT-PLUS CONTROL is optional. It provides corrosion protection; constant boiler pressure and consistent steam quality increase process reliability.

OPERATING PRESSURE [UP TO 16 BAR]

_Safe operating pressure up to 16 BAR guarantees a wide range of applications.

STEAM [QUALITY]

_Steam can be produced for INDUSTRIAL or CULINARY NEEDS based on the application.

ELECTRIC WITH A LOW SPACE REQUIREMENT AND THE OPTION TO INCREASE OUTPUT

The EMX steam generators are ready for use 3–5 minutes after starting up the system and the equipment design guarantees continuous regulation of the steam output from 10 to 320 kg/h. Each module can be expanded up to an output of 160 kg/h. The new GENERATION E comes in eleven sizes with regard to output.

The compact design decreases the space requirement by up to 25%. Equipment dimensions match the standard door size (80 cm) for efficient assembly and the modular design provides great flexibility because modules can be arranged as desired.



HMI [EASY CONTROL]

- _The new HUMAN-MACHINE INTERFACE guarantees easy, intuitive control in 15 languages.
- _When steam demand varies, the technology enables intelligent pressure adjustment and reduces consumption.
- _It also allows for CONDITION MONITORING and RE-MOTE SERVICES and meets all of the requirements for Industry 4.0.

ONE-VIEW CONTROL [REMOTE CONTROL]

_The LED STATUS DISPLAY and the WATER LEVEL DIS-PLAY at the front of the equipment provide continuous assurance regarding equipment condition at a glance.

COOLING [INTEGRATED]

_The optional SWITCHING CABINET COOLING FUNCTION ensures operation even at high temperatures.







CERTUSS



The fully automatic, safe solution – in the smallest spaces

This series provides a practical solution for any application areas with low steam demand – such as small breweries or pharmaceutical or food production operations. The electronic control system makes the JUNIOR extremely easy to operate. It is especially adept in working situations in which steam is not continually required and it comes with all of the respective safety equipment ready for operation. The combustion management of the newest generation can be programmed for any fuel type. Its compact, vertical, space-saving design makes it perfect for areas with limited space.



EFFICIENT LOAD ADJUSTMENT, EASY TO OPERATE, AND PROVEN IN PRACTICE

System operation can be fully automatic when the optional Thermotimat automatic control is installed. Operators are not required. Manual operation is self-explanatory and easy. The operating display provides graphics which make the instructions for start-up and shutdown easy to understand. It also indicates operating status, programming, errors, and messages in any desired language. Remote control and programming can be set up by request.



USER-FRIENDLY

_Self-explanatory TOUCHSCREEN MENU NAVI-GATION makes operation significantly simpler.

REMOTE CONTROL AND SERVICE

- _Remote programming, control, and access to data via Ethernet, CAN bus, PROFIBUS or GSM/UMTS modem*.
- _Well-known for excellent service, customer service available 24 hours a day, 365 days a year.

ADVANTAGES OF OUR TECHNOLOGY

- _Robust all-steel design with double-shell air cooling with no insulation materials.
- _Noise and vibration damping, elastic assembly attachments.
- _Vertical, stress-free, central mounting of the heating system with low-point blow down.

*Additional equipment.



EFFICIENT AND COST-EFFECTIVE

- _Extremely high degree of efficiency (up to 98% with exhaust gas heat exchanger) due to 3-FOLD AIR INSULATION together with the simultaneous preheating of combustion air with very low emission losses.
- _Short heating time. Full steam output is achieved within 3-5 minutes.
- _ELECTRONIC COMBUSTION MANAGEMENT and the PILOT FLAME SYSTEM (gas burner) save energy and costs with immediate load adjustment starting at the respective stream demand.

OPERATION AND INSTALLATION

- _Fully automatic operation
- $_\mathsf{Secure}$ installation with no foundation and a low space requirement.
- _Can be installed in work areas, no boiler house required.
- _No permit required for installation and operation up to Category III in Germany.
- _Compatible with all CERTUSS steam generators of the same or different designs.









Economical, highly efficient steam generation — with greater output by request

The UNIVERSAL steam generators are the perfect solution for production operations with higher steam demand. The output is flexible and can be adjusted to meet the amount of steam needed. All UNIVERSAL steam generators consist of modules that are completely equipped and ready for operation. They can be combined with each other in a cascade connection and come with an extensive safety package. In comparison with conventional solutions, CERTUSS steam generators require just one-third of the footprint space.







THE SECRET TO CERTUSS QUALITY: INNOVATIVE TECHNOLOGY, THE BEST COMPONENTS, AND METICULOUS CARE

Just as all CERTUSS steam generators, the large series also meets the highest requirements with regard to safety, efficiency, and operational advantages. The intuitive, easily understood control system offers both manual and fully automatic operation without any large personnel or time-related costs. Remote control, programming, and diagnostics are available via various connections.

In case the steam demand increases, the systems are compatible with every CERTUSS series and can be expanded to meet the exact needs.



Greater efficiency with the CERTUSS steam generator housing with 3-fold insulation

EFFICIENT AND COST-EFFECTIVE

- _Extremely high degree of efficiency (up to 98.5% with Economiser) due to 3-FOLD AIR INSULATION together with the simultaneous preheating of combustion air with very low emission losses.
- _Short heating time. Full steam output is achieved within 3-5 minutes.
- _ELECTRONIC COMBUSTION MANAGEMENT and the PILOT FLAME SYSTEM (gas burner) save energy and costs with immediate load adjustment starting at the respective stream demand.
- _Modulating output control from 50% to 100% steam output with GAS BURNER EQUIPMENT (two output increments with oil operation: 50% and 100%).
- _Low-maintenance FEED WATER PUMP with infinitely variable speed regulation.
- _Low-emission burner for each size developed especially to meet the most recent European standards.

OPERATIONAL ADVANTAGES

- _Self-explanatory TOUCHSCREEN MENU NAVIGATION makes operation significantly simpler.
- _THERMOTIMAT AUTOMATIC CONTROL for fully automatic operation*.
- _Remote control and control via Ethernet and mobile networks*.
- _Optional: "CVE" supply unit: a complete boiler house installation including a boiler feed pump, feed water tank, steam separator, water treatment, and wastewater mixing heat exchanger.

*Additional equipment.


INSTALLATION ADVANTAGES

- _Secure installation with no foundation and a low space requirement.
- _Can be installed in work areas, no boiler house required.
- _No permit required for installation and operation up to Category III in Germany.
- _Standard versions come with equipment for up to 72 hours of operation without manual invention (water monitoring optional).









Efficiency means "nothing more than what is needed"

Multiple systems by CERTUSS enable a highly flexible steam supply while saving energy. With the integrated diagnostic system, steam production is ideally distributed between the base-load boiler and the peak-load boiler. This allows needs-oriented operation with a long service life, which is, in turn, sustainable.

Based on technical production conditions, various types of combustion and heating such as gas, oil, or electrical and various output classes can be combined to achieve the ideal solution.





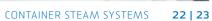
CERTUSS



A custom built boiler house ready for operation

When steam production needs to be located outside of buildings or when mobile systems are required, we create the right enclosure solution.

The enclosures includes all of the components for generating steam. Your container design can include flexible adaptations to meet the requirements for your space and production and it will function just as economically as a stationary CERTUSS system. This solution also achieves full steam output within 5 minutes after system start-up.







Your specifications are crucial

We would be happy to support you with the commissioning of your steam boiler installation and the instruction of your operators. We also adapt our maintenance and service models to meet your requirements exactly.

If you have questions, our customer service staff can help you.





CONTAINER ADVANTAGES

- _Tailored to meet customer requests and specifications
- _Compact and space-saving
- _Mechanical and electrical components are all completely preinstalled
- _High-quality, insulated stainless steel walls to protect the equipment
- _External paint according to your specifications
- _Insulated pipe installation inside
- _Steel or UPVC door as desired
- _Complete internal lighting
- _Individual selection of installation location provides the greatest flexibility
- _No separate boiler house required
- _Lower costs for on-site installation
- _Optional air-conditioning for the container

OPTIONAL EQUIPMENT

- _CERTUSS steam generator(s)
- _CVE supply unit
- _Water treatment system
- _Steam distributor
- _Pressure reducing station
- _Steam separator
- _Condensate lifting system
- _Air-conditioning
- _Oil tank
- _and more







CVE | CERTUSS **CVE SUPPLY UNIT**

The best conditions for durability and steam quality

Consistent water quality is critical for the durability of the steam generator and for the resulting steam quality. The factory-installed CERTUSS CVE ensures the proper supply. It is adapted precisely to meet the respective system and installation situation and can be equipped to handle future increases in required output.

The CVE includes and regulates all of the connections for water, steam, electricity, and energy. The high-quality components for water treatment and supply are compact and are installed such that they are easily accessible and save space.



Customized prefabrication reduces installation time and costs to a minimum

The entire pipe installation between the steam generator and the supply unit is properly adapted and prefabricated to meet on-site conditions. The same applies for the electrical wiring and the connecting cables for the system. Planning in advance with CAD ensures precision and reliability. These preparations reduce on-site installation time and costs to a minimum.



OPTIONAL EQUIPMENT

- _Water treatment system, including automatic dosing
- _Desalination heat exchanger
- _Feed water tank
- _Steam separator
- _Blow down tank
- _Pre-pressure pump
- _Testomat (testing device)
- _Conductivity monitor
- _Switching cabinet





CVE ADVANTAGES


- _All supply and water treatment components for CERTUSS steam generators are provided as a complete unit
- _Low space requirement due to compact design
- _Proper installation by professional guarantees safe operation
- _Base frame is powder-coated for corrosion protection
- _Complete with electrical sub-panel
- _Easy accessibility and maintenance
- _Inexpensive series production with elements that are perfectly adapted to each other
- _Made with approved, high-quality materials
- _Significant reduction in assembly time saves costs
- _Factory installation of all connections for water, steam, electricity, and energy ensures safety



ECONOMISER CERTECON 80 - 2000

Efficiency that pays off and reduces CO₂

Flue gas heat exchangers increase the efficiency and reduce the CO_2 emissions of CERTUSS steam generators heated by oil or gas. CERTECON flue gas heat exchangers use the heat from exhaust gas to increase the temperature of the feed water. This achieves heat recycling of up to 43 kW, which increases efficiency and reduces fuel consumption.



ECONOMISER SPI 500-2000

Lower energy consumption - higher efficiency

Depending on the gas-heated or oil-heated CERTUSS steam generator in use and the installation situation, this flue gas heat exchanger helps to reduce fuel consumption significantly while increasing efficiency. Heat recycling of up to 83 kW is possible.

Our team would be happy to discuss the details with you.





Model Electrical E160MX

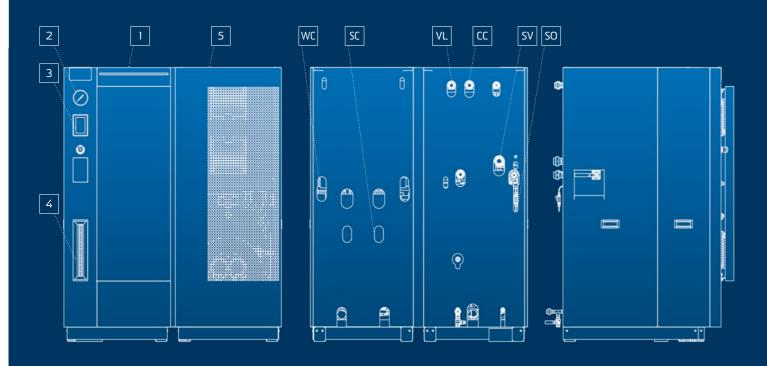
2 Pressure gauge

3 Touchscreen

4 Level indicator

5 Supply unit MX-CPA





SO Steam outlet

WC Water connection

SC Sewer connection

CC Condensate connection

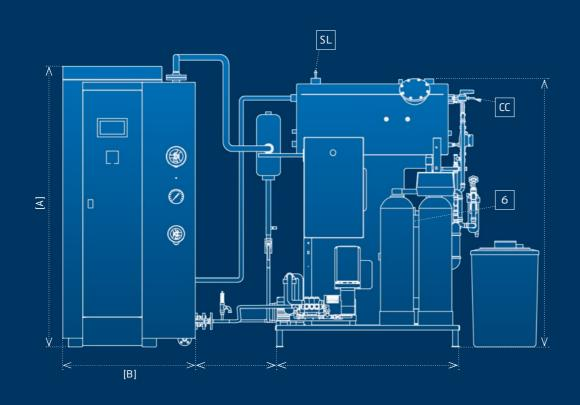
SV Safety valve to the outside

VL Vapor vent line to the outside

GENERATION E E10MX-E320MX

- Model E-MX 130 160 200 260 Capacities Steam output kg/h 60 80 100 130 160 200 260 320 Heat output 67 80 107 120 200 240 kW 32 48 160 8.7 107.7 Electrical output kW 16.7 67.7 80.7 120.7 160.7 200.7 240.7 Water content 37 (NV= 18.5) 45 (NV = 28.9)89 (NV = 56.7) Dimensions (H x W x D) 1900 x 774 x 1150 1900 x 1580 x 1150 mm 380 - 480 V · 50/60 Hz Operating voltage Pressures 0.4 (4) · 0.6 (6) · 1.0 (10) · 1.2 (12) · 1.6 (16) Max. permissible overpressure MPa (bar) 0.3/0.365 (3.0/3.65) + 0.35/0.55 (3.5/5.5) + 0.35/0.91 (3.5/9.1) + 0.35/1.1 (3.5/11.0) + 0.35/1.45 (3.5/1.45) Operating pressure min./max. MPa (bar) Categories Acc. to PED [DGRL] 4 bar Ш 2014/68/EU |||6 – 16 bar Acc. to German industrial 4 bar |||safety reg. [BetrSichV] 6-10 bar 12 – 16 bar |||IV Materials P235GH / Stainless steel (AISI 304/AISI 316 Ti) Pressure vessel Feed water tank Stainless steel (AISI 316 Ti) Armatures Brass / Stainless steel (AISI 316L/AISI 316 Ti) S235JR / Stainless steel (AISI 304) The following services are incurred depending on the design 0.25 Electrical power control voltage 230 VAC (option MX-CPA) kW 0.95 1.45 Electrical power cooling unit 9 / 18 Electrial power kW 9 / 18 / 27 / 36 feed water heating Operating voltage 380 - 480 V · 50/60 Hz Connections
- 1/2" Steam outlet 1/2" Soft water connection 1 1/4" Safety valve 4 bar 6 – 10 bar 12 - 16 bar 1 1/4" Blow down/desalination line 1/2" Overflow/drainage feed water tank Condensate return Vapor vent line Volume 45.5 l Water level

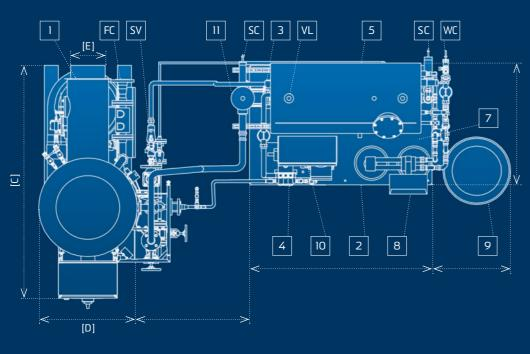




- 1 Model JUNIOR TC

- 6 Mixing heat exchanger

- WC Water connection
- SV Safety valve
- to the outside
- FC Fuel connection

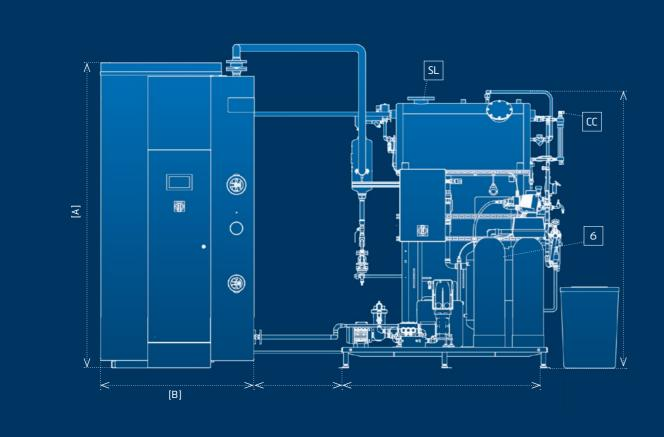


JUNIOR TC 80 – 400

Capacificacy Cap	Model JUNIOR		80	120	150	200	250	300	350	400			
Seam outputput	Construction group		'	1		2			3				
Heat loughurt	Capacities												
Reat input	Steam output	kg/h	80	120	150	200	250	300	350	400			
Firing Stages Image: Regular Stages Image: Regulations (Regular) Image: Regulations (Regulations	Heat output	kW	53	79	99	131	164	196	230	262			
Pressures Pressures Pressure Nax NP 8a76 (8-14-22-29) (8-14-22-29) (8-14-22-3) 1	Heat input	kW	58	87	109	145	182	218	255	291			
Max. WP Baf6 (6-14-22-3) (6-14-22-3) (6-14-22-3) (10-16-25-3) <t< td=""><td>Firing Stages</td><td></td><td></td><td>1</td><td></td><td></td><td></td><td></td><td></td><td></td></t<>	Firing Stages			1									
Max. AP Ba G (11-16-25-32) (10-16-25-32) (10-16-25-32) Consumption Light oil	Pressures												
Consumption Light oil kg/h 4.9 7.4 9.2 12.3 15.3 18.4 21.5 24.5 Natural gas m³/h 5.47 8.2 10.2 13.67 17.16 20.56 24.05 27.45 Liquid gas m³/h 2.2 3.4 4.2 5.6 7.1 8.4 9.9 11.3 Digensions Width 8 mm 1515 1600 87.5 1850	Max. WP	BarG	(8 - 14 -	22-29)	(8 - 14	-22-29)		(8 - 14 -	-22-29)				
Light oil of Matural gas kg/h 4,9 7,4 9,2 12,3 15,3 18,4 21,5 24,5 Matural gas m³/h 5,47 8,2 10,2 13,67 17,16 20,56 24,05 27,45 Liquid gas m³/h 2,2 3,4 4,2 5,6 7,1 8,4 9,9 11,3 Diagonal problems Wight B mm 1515 1600 1850 7 18,0 9,9 11,3 Wight B mm 1515 1600 97,7 97,5 97,5 1500 150 <	Max. AP	BarG	(10-16-	-25-32)	(10-1	5-25-32)		(10-16	-25-32)				
Natural gas	Consumption												
Liquid gas m³/h 2,2 3,4 4,2 5,6 7,1 8,4 9,9 11.3 Dimensions Width B mm 1515 1600 770 9 1850 975 1850 975	Light oil	kg/h	4.9	7.4	9.2	12.3	15.3	18.4	21.5	24.5			
Notine	Natural gas	m³/h	5.47	8.2	10.2	13.67	17.16	20.56	24.05	27.45			
Height A mm 1515 1600 1850 Width B mm 730 770 875 Depth C mm 1295 1475 1580 Steam generator ø D mm 500 560 640 Flue gas tude ø E mm 1800 200 250 Flue gas (centre) ø F mm 1050 1120 1360 Weight x0 320 420 50 Neight x0 320 420 50 Connection kVA 3.33 3.37 3.92 40 Bictrical connection N 20 32 40 34 40 Natural gas connection N 20 32 40 11/4*	Liquid gas	m³/h	2,2	3.4	4.2	5.6	7.1	8.4	9.9	11.3			
Width B mm 730 770 875 1580	Dimensions												
Depth C mm 1295 1475 1580 640 Steam generator σ D mm 500 560 640 Flue gas tube σ E mm 180 200 255 Flue gas (centre) σ F mm 1050 1120 3360 Neight kg 320 420 520	Height A	mm	15	15	1	600	1850						
Steam generator ø D mm 500 560 64∪ Flue gas tube ø E mm 180 200 250 250 Flue gas (centre) ø F mm 1050 1120 1360 350	Width B	mm	73	30		770	875						
Flue gas tube ø E	Depth C	mm	12	95	1	475	1580						
Flue gas (centre) ø F mm 1050 1120 1360 Weight kg 320 420 520 Connections Electrical connection kVA 3.33 3.37 3.92 Oil connection DN 3/8° 3/8° 3/8° Natural gas connection DN 20 32 40 Liquid gas connection DN 20 20 20 Feed water connection DN 11/4° 11/4	Steam generator ø D	mm	51	00		560		640					
Weight kg 320 420 520 Connections Electrical connection kVA 3.33 3.37 3.92 Oil connection DN 3/6* 3/6* 3.92 Natural gas connection DN 20 32 40 Liquid gas connection DN 20 20 20 Feed water connection DN 1 1/4* 1 1/4* 1 1/4* 1 1/4* Steam connection DN 15 20 25 5 Free air Low cm² 116 174 218 290 364 436 510 582 Low cm² 232 348 436 580 728 872 1020 1164 Regulations (UK) Pressure Equipment (Safety) Regulations (Joseptoval required acc. to German industrial safety reg. [BetrSichv]	Flue gas tube ø E	mm	18	30		200		250					
Connections Electrical connection KVA 3.33 3.37 3.92		mm	10	50	1	120							
State Sta	Weight	kg	32	20	"	120		5	20				
Oil connection DN 3/6" 3/6" 3/6" 3/6" 3/6" 3/6" 3/6" 3/6" 3/6" 3/6" 40 1 1 1 40 1 40 1 1 1 20 <	Connections												
Natural gas connection DN 20 32 40 Liquid gas connection DN 20 20 20 Feed water connection DN 1 1/4*	Electrical connection	kVA	3.	33	3	.37		3.	.92				
Liquid gas connection DN 20<	Oil connection	DN	3/	8"	3	/8"		3,	/8"				
Feed water connection DN 1 1/4" 1 1/4" 20 25	Natural gas connection	DN	2	0		32							
Steam connection DN 15 20 25 Free air High cm² 116 174 218 290 364 436 510 582 Low cm² 232 348 436 580 728 872 1020 1164 Regulations (UK) Pressure Equipment (Safety) Regulations 2016 (UK - Pending) Regulations (Germany) Building inspectorate approvals or notifications are required for combustion systems Categorized into Category I, II, or III depending on output and maximum permissible operating overpressure acc. to European directive PED [DGRL] 2014/68/EU No approval required acc. to German industrial safety reg. [BetrSichV]	Liquid gas connection	DN	2	0		20			20				
Free air High cm² 116 174 218 290 364 436 510 582 Low cm² 232 348 436 580 728 872 1020 1164 Regulations (UK) Regulations (Germany) Building inspectorate approvals or notifications are required for combustion systems Categorized into Category I, II, or III depending on output and maximum permissible operating overpressure acc. to European directive PED [DGRL] 2014/68/EU acc. to German industrial safety reg. [BetrSichV]	Feed water connection		11	/4"	1	1/4"	1 1/4"						
High cm² 116 174 218 290 364 436 510 582 Low cm² 232 348 436 580 728 872 1020 1164 Regulations (UK) - Pending Regulations (Germany) Building inspectorate approvals or notifications are required for combustion systems operating overpressure acc. to European directive PED [DGRL] 2014/68/EU 364 436 510 582 Regulations (Germany) Regulations (Germany) Categorized into Category I, II, or III depending on output and maximum permissible acc. to German industrial safety reg. [BetrSichV]	Steam connection	DN	1	5		20	25						
Low cm² 232 348 436 580 728 872 1020 1164 Regulations (UK) Pressure Equipment (Safety) Regulations 2016 (UK - Pending) Regulations (Germany) Building inspectorate approvals or notifications are required for combustion systems operating overpressure acc. to European directive PED [DGRL] 2014/68/EU acc. to German industrial safety reg. [BetrSichV]													
Regulations (UK) Pressure Equipment (Safety) Regulations 2016 (UK – Pending) Regulations (Germany) Building inspectorate approvals or notifications are required for combustion systems operating overpressure acc. to European directive PED [DGRL] 2014/68/EU acc. to German industrial safety reg. [BetrSichV]	High	cm ²											
Pressure Equipment (Safety) Regulations 2016 (UK – Pending) Regulations (Germany) Building inspectorate approvals or notifications are required for combustion systems operating overpressure acc. to European directive PED [DGRL] 2014/68/EU acc. to German industrial safety reg. [BetrSichV]		cm ²	232	348	436	580	728	872	1020	1164			
Regulations (Germany) Building inspectorate approvals or notifications are required for combustion systems operating overpressure acc. to European directive PED [DGRL] 2014/68/EU acc. to German industrial safety reg. [BetrSichV]	Regulations (UK)												
Building inspectorate approvals or notificategory I, II, or III depending on output and maximum permissible No approval required actions are required for combustion systems operating overpressure acc. to European directive PED [DGRL] 2014/68/EU acc. to German industrial safety reg. [BetrSichV]			Pressure Equipment (Safety) Regulations 2016 (UK – Pending)										
cations are required for combustion systems operating overpressure acc. to European directive PED [DGRL] 2014/68/EU acc. to German industrial safety reg. [BetrSichV]	Regulations (Germany)												
TÜV Not subject to TÜV testing and monitoring¹										·SichV]			
	TÜV				No	t subject <u>to TÜV t</u>	esting and monito	oring ¹					

 11 With the exception of the steam generators of the Junior 250 – 400 series with maximum permissible operating overpressure.

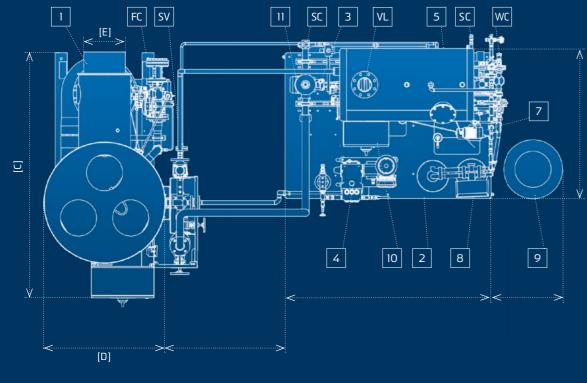




- 1 Model UNIVERSAL TC

- 6 Mixing heat exchanger

- FC Fuel connection



UNIVERSAL TC 500 - 2000

Model UNIVERSAL		500	600	650	700	850	1000	1300	1500	[1800 [2000	
Construction group			4		5			6		7		
Capacities												
Steam output	kg/h	500	600	650	700	850	1000	1300	1500	1800	2000	
Heat output	kW	328	393	427	459	557	656	853	984	1180	1312	
Heat input	kW	364	427	468	510	619	728	947	1093	1311	1457	
Firing Stages					2	2	'	2				
Pressures												
Max. WP	BarG		(8-14-22-29	9)	(8-14-	22-29)	(8-14-	22-29)		(8-14-22-29)		
Max. AP	BarG		(10-16-25-3	2)	(10-16-	25-32)	(10-16-	25-32)		(10-16-25-32)		
Consumption												
Light oil	kg/h	30.6	36.8	39.8	42.9	52.1	61.3	79.8	92.0	110.4	123.0	
Natural gas	m³/h	36.4	41.13	45.75	48.11	58.39	68.67	89.33	103.1	123.6	137.4	
Liquid gas	m³/h	14.1	16.9	18.3	19.7	24.0	28.2	36.7	42.3	50.8	56.5	
Dimensions												
Height A	mm		1985		22	90	25			2675		
Width B	mm	955			1160		12		1420			
Depth C	mm	1725			19	1930		2125		2415		
Steam generator ø D	mm	700			870		1000		1100			
Flue gas tube ø E	mm	250			300		350		500			
Flue gas (centre) ø F	mm		1460		1750		1940		2025			
Weight	kg		950		11	1100		1500		2300		
Connections												
Electr. connection gas	kVA		5.66		6.	71	12	.53		17.86		
Electr. connection oil/comb.	kVA		6.33		7.	68		.50		18.83		
Oil connection	DN		3/8"		3/	3/8"		/8"	1/2"			
Natural gas connection	DN		50		6	65		5	80			
Liquid gas connection	DN		25			40		10	50			
Feed water connection	DN		1 1/4"		11		1 1/4"		1 1/4"			
Steam connection	DN		32		4	0	5	50		65		
Free air												
High	cm ²	728	872	970	1020	1238	1456	1894	2186	2622	2914	
Low	cm ²	1456	1744	1940	2040	2476	2912	3788	4372	5244	5828	
Regulations (UK)												
				Pressu	ure Equipment (Sa	afety) Regulation	ns 2016 (UK – Per	nding)				
Regulations (Germany)												
Germany BetrSichV	Tests § 15-	-16	III	up to 20 bar CE	RTUSS1 / 20-32 I	bar AIA ²	AIA ²			AIA ²		

1) Through CERTUSS customer service as "qualified persons" ²⁾ Through "approved inspection agency", e.g. TÜV



ECONOMISER

CERTECON 80 - 650

CERTECON		80 – 120		1	150 – 200			250 – 650						
CERTUSS Steam generator – Type		JUNIOR			IOR				UNIVERSAL					
		80	120	150		200	250	300	350	400	500	600		
Dimensions														
Flue gas inlet ø internal	mm	18	0		200					250				
Flue gas outlet ø external	mm	17	8		198					248				
Centre-to-centre distance connecting pieces	mm	22	0		270					350				
Outer diameter	mm	25	0		280					370				
Installation length	mm	590			640			740						
Connections ¹														
Water inlet/outlet PN 100	DN			15							20			
Nominal width condensate connection	DN						1/2							
Capacities ¹														
Heat output at full load up to	kW	0.9	1.5	1.5		4.0	4.0	4.5	5.0	5.5	6.0	7.0		
Connected burner output max.	kW	58	87	109		145	182	218	255	291	364	436		
Heating flue gas temperature max.	°C						350)						
Other data ¹														
Weight without water filling	kg	24	1		33					66				
Pressure equipment volume V	l	1.4	9		3.16					5.66				
Operating overpressure PS	bar	10 - 40		10 – 13	16-32	40	10-32			40				
Product PS x V	max.	59	.6	41.08	101.12	126.4		181.12			226.4			
PED [DGRL] 2014/68/EU, Annex II, diagram	5, category	GI	Р	1	Ш	IV		Ш			IV			

CERTECON 700 – 2000

CERTECON		700 – 9	60	1000	– 1300	1500 –	2000	
CERTUSS Steam generator – Type								
		700 – 8	50	1000	- 1300	1500 – 2000		
Dimensions								
Flue gas inlet ø internal	mm	300		3	50	500		
Flue gas outlet ø external	mm	295		3	45	495		
Connecting piece distance	mm	850		9	00	940		
Distance floor / connecting piece	mm			3	55			
Height	mm	1325		13	385	1450		
Diameter	mm	900		10	020	1100		
Connections ¹								
Water inlet/outlet PN 100	Nater inlet / outlet PN 100 DN				32			
Desliming	DN			15		25		
Dewatering flue gas condensate				3	3/4"			
Capacities ¹								
Heat output at full load up to	kW (ca.)	15			25	43		
Connected burner output max.	kW	730		1	100	1480		
Heating flue gas temperature max.	°C			3	50			
Other data ¹								
Weight without water filling kg		320		3	87	442		
Pressure equipment volume V	l	43.1		51.6		71.6		
Operating overpressure PS	bar	10 - 32 40		10 - 32	40	10 - 32	40	
Product PS x V	max.	1379.2	1724	1651.2	2064	2291.2	2864	
PED [DGRL] 2014/68/EU, Annex II, diagra	m 5, category	III	IV		IV	III	IV	



ECONOMISER SPI 500 – 2000

Size Model UNIVERSAL		500	600	700	850	1000	1300	1500	1800	2000	
Artikel-Nr.		33.0	33.0018.1		33.0018.2		33.0018.4		33.0018.6		
Dimensions											
Equipment height	mm	1	830	21	45	23	60	2520			
Equipment width with insulation	mm	1	360	13	360	14	.60		1660		
Equipm. depth across flue gas connections	mm	8	360	8	60	8	80		900		
Internal Ø, flue gas inlet	mm	2	255	3	05	3	55		505		
External Ø, flue gas outlet	mm	2	245	2	95	3	45		495		
Floor to center of flue gas inlet/outlet	mm	1	460	17	750	19	40				
Floor to center of water inlet	mm	8	375	9	90	11	55				
Clear width (internal housing dimensions)	mm		6	00		7	00				
Spacing, feed water connections	mm	3	375				525				
NV, feed water connections PN40 (Mat.16Mo3)	mm			1	25				32		
Height, substructure	mm	3	350	4	65	630					
Weight	kg	5	550	6	650		20		860		
Capacities ¹											
Heat output at full load up to	kW	21	25	32	38	45	55	66	76	83	
Heating surface	m^2		15	2	20	2	4		31		
Pressure loss, flue gas side max.	mbar	0.2	0.3	0.5	0.7	0.7	1.1	0.9			
Flue gas volume, flue gas side	m³	0	.28	0.	33	0.	42	0.63			
Flow rate, water side	m³/h	0.5	0.6	0.7	0.85	1.0	1.3	1.5	1.8	2.0	
Pressure loss, water side	bar		0.01		0.02	0.03	0.05	0.07	0.10	0.12	

¹⁾ Values can deviate depending on the burner output, operating overpressure, and capacity utilization of the steam generator.

WE'D BE HAPPY TO ASSIST YOU



WESLEY THOMPSON
Sales Manager
UK based
+44 (0) 121 411 9544

wesley.thompson@certuss.co.uk



CARL DAVIS
Internal Sales Engineer
UK based
+44 (0) 121 411 9542
carl.cavis@certuss.co.uk



HOLGER DEIMANN
Global Sales & Marketing Manager
+49 (0) 2151 578-190
h.deimann@certuss.com

